RANCHO BUSINESS C E N T E R at AJWEST RANCH

PLANNED SIGN PROGRAM

05-08-03

APPROVED

IGNATURE

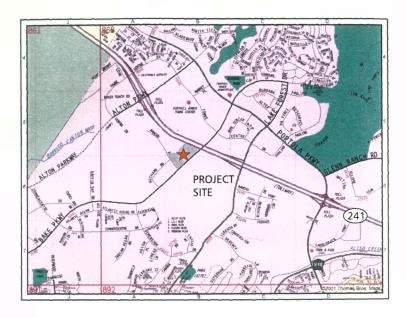
TE APPROVAL OF THIS PLAN AND SPECIFICATIONS SHALL

OT BE HELD TO PERMIT OR TO BE AN APPROVAL OF THE

DLATION OF ANY FEDERAL STATE COUNTY OR CITY LAWS

CP 2003:10 15P99:06

Bake Parkway & Rancho Parkway Lake Forest, California



PREPARED FOR:

CENTRA / AB COMMERCE CENTER HOLDINGS, LLC 3 PARK PLAZA, SUITE 1490 **IRVINE, CALIFORNIA 92614** TEL (949) 476-2246 FAX (949) 476-8520

CITY OF LAKE FOREST DEVELOPMENT SERVICES DEPARTMENT 23161 LAKE CENTER DRIVE **SUITE 100** LAKE FOREST, CA 92630 TEL (949) 461-3400 FAX (949 461-3511

PREPARED BY:

sign/age 1711 WESTCLIFF DR. NEWPORT BEACH, CA 92660 TEL (949) 642-7092 FAX (949) 631-8813

TABLE OF CONTENTS

Submittals & Approvals	1
Design Guidelines	2
Prohibited Signs	2
Fabrication Requirements	3
Permanent Sign Location	4
Temporary Sign Location	20
Appendix	22, 23
Master Sign Location Map	24
-	

SIGN TYPE SCHEDULE

ITEM	GROUND MOUNTED SIGNS	PAGE
M.1	Center I.D.	5
D.1°	Vehicular Directional	6
D.2*	Directory	7

REGULATORY SIGNS

BA	Building Address	8
PC	Parking Code Entry	9
(I)	Fire Lane	10
1	Traffic Control Sign	11

OWNER I. D. BUILDING SIGNS

PWS	Owner I. D. Primary Wall Sign	12
	Typical Building Elevations	13-18
RE	Owner Rear Entry I.D.	19

TEMPORARY SIGNS

Sign Location	20
Real Estate Marketing Sign	21

APPENDIX	
Table 1 - Permanent Signs	22
Table 2 - Planned Sign Program/ Tenant Sign Summary	23
Master Sign Location	24

PROJECT

Fore Rancho Bake Pa ak Approved with changes: DESIGN DATE: 8/30/02

Parkway

Center Rancho

Business

arkway

st,

There is a formal process for the creation, review and approval of Owner signs at Rancho Business Center. All Owner's signage is subject to the governing agents/association (hereinafter referred to as "Association"), written approval. Approval will be granted based on the following:

- Design, fabrication and method of installation of all signs shall conform to this Planned Sign Program and applicable provisions of the Uniform Building Code and Uniform Electrical Code as required by the City of Lake Forest.
- Proposed signage is in harmony with adjacent signage conditions and conforms with the design standards for the Rancho Business Center.

A. SUBMITTAL TO THE ASSOCIATION'S ARCHITECTURAL COMMITTEE:

Owner shall submit three (3) copies of detailed shop drawings to the Association's Architectural Committee for approval prior to governing agents submittals to the City or sign fabrication. Sign drawings are to be prepared by a California licensed sign contractor. All signs must conform to the requirements of the City of Lake Forest Development Services Department.

Submittals shall include the following:

- 1. SIGN ELEVATION:
 - Scaled elevation of the building location depicting the proposed sign designand all the dimensions as they relate to the Owner's building face.
- 2. SHOP DRAWINGS:

Fully dimensioned and scaled shop drawings specifying exact dimensions, copy layout, typestyles, materials, colors, means of attachment, illumination, electrical specifications, and all other details of construction. A section through letter and/or signpanel

showing the dimensioned projection of the face of the letter or sign panel and the illumination should also be provided. Show power consumption specifications on plan.

3. SAMPLE BOARD:

Provide a sample board showing colors, materials, including building fascia, letter faces, trim cap, returns, and other details.

If shop drawings are denied, Owner must resubmit revised plans until Architectural Committee approval is obtained. If a situation arises that is not covered by these sign standards or there is ambiguity, the sign applicant is referred to the Association's Architectural Committee and the City of Lake Forest for clarification and determination. The Association shall then approve signing that best meets the intent of this Planned Sign Program.

B. SUBMITTAL TO CITY:

A full set of plans must be approved and stamped by the Association's Architectural Committee prior to permit application. Owner or his sign contractor must submit to the City of Lake Forest Development Services Department, and will be responsible for all applicable applications and permit fees as required by the City's Development Services and Building Departments.

All applications for Sign Permits shall be submitted to the City Development Services Department on an application obtained from the City. Completed applications shall include detailed drawings to show the dimensions, design, structure, location, relevant land scaping, illumination, materials and sign colors. One application may be submitted for multiple signs on the same site. Each application for a sign permit shall be accompanied by the applicable fees in accordance with the City's adopted fee schedule.

Owner and his sign contractor will not be permitted to commence installation of the exterior sign unless all of the following conditions have been met:

- A stamped set of final drawings reflecting the Association's and governing agents approval shall be on file in the Association's office.
- All sign contractors must be fully insured and approved by the Association prior to installation. The Association must receive the sign Contractor's Certificate of Insurance.
- 3. The Association must be notified 48 hours in advance prior to sign installation.
- C. The Association may, at its sole discretion and at the Owner's expense, correct, replace, or remove any signthat is installed without written approval and/or that is deemed unacceptable pertaining to this Planned Sign Program.
- D. If the Owner chooses to change his exterior sign at anytime, the Owner must comply with the requirements set forth herein and any future modifications, revisions or changes which have been made to this Planned Sign Program for this center after the execution of his purchase or lease agreement.
- E. Owner shall be ultimately responsible for the fulfillment of all requirements and specifications, including those of the Association, governing agents, UL and the Uniform Building and Electrical Codes.
- F. All Owner wall signage shall be maintained at Building Owner's sole cost and responsibility.
- G. All permanent signs shall be maintained at sole cost of the Rancho Business Center Owner's Association.

Rancho Business Center Bake Parkway & Rancho Parkway Lake Forest, California

PROJECT

S1gn/age

1711 Westcliff Dr.
Newport Beach, CA 92660
Telephone (949) 642-7092
Fax (949) 631-8813 or (949) 675-2896

DESIGN DATE: 8/30/02

REV: 05-08-03

DESIGN GUIDELINES FOR EXTERIOR OWNER SIGNS

The purpose of establishing these design guidelines is to ensure that each exterior sign will contribute to the success of the Rancho Business Center. High quality channel letter signage, which reflects the integrity of the architecture, will be used.

A. ILLUMINATION

- Neon within individual pan channel letters.
- LED lighting within individual pan channel letters.

B. SIGN COLORSAND FINISHES

All Owners' colors must be approved by the Association's Architectural Committee prior to fabrication. To assist in achieving a harmonious blend of color throughout the center, the following guidelines are to be adhered to:

- Match project standard finishes.
- Sign colors should be selected to provide sufficient contrast against building background colors and be compatible with them.
- Colors within each sign should be compatible.
- Color of letter returns to be Matthews Acrylic Polyurethane #27168 "Old Copper" Bronze here after defined as "Project Bronze."

C. TYPESTYLES

Owners may incorporate established typestyles, logos and/or icons that are used on similar locations operated by them in California and/or the U.S. These images must be architecturally compatible and approved by the Association's Architectural Committee. Type may be arranged in one (1) or two (2) lines of copy and may consist of upper and/or lower caseletters.

PROHIBITED EXTERIOR OWNER SIGNS

Only those sign types provided herein and specifically approved in writing by the Association's Architectural Committee will be allowed. The following signs are prohibited:

- Outdoor advertising or advertising structures.
- Roof Signs.
- Freestanding signs, except as provided in this text.
- Animated, audible or moving signs: Signs which move, swing, rotate, flash, except as provided in this text.
- Vehicle Signs: Signs affixed or on trucks, automobiles, trailers and other vehicles which advertise, identify or provide direction to a use or activity not related to its rightful use, are prohibited.
- Off premise signs: (other than directional signs) installed for the purpose of advertising a project, event, person or subject not related to the premises upon which said sign is located. Such sign may be allowed upon Association approval, except when located on public property.
- Exposed conduits and raceways.
- Electrified neon attached to glass tubing surrounds or crossbars.
- Front lighting fixtures that compete with storefront design.

PRO.IFCT

Rancho Business Center Bake Parkway & Rancho Lake Forest, California

Parkway

S18n / age

APPROVED BY:

Approved with changes:
Telephone (949) 642-7092
Fax (949) 631-8813 or (949) 675-2896

DESIGN DATE: 8/30/02

REV: 05-08-03

FABRICATION REQUIREMENTS FOR EXTERIOR OWNER SIGNS

The fabrication and installation of all signs shall be subject to the following restrictions:

- A. All signs to consist of individual pan channel letters fabricated from .060 aluminum. Letter return depth to be 5" deep painted "Project Bronze." All letters to have 3/16" thick Black-to-White plex faces with 3/4" bronze trim cap and minimum (2) 1/4" dia. weep holes drilled in bottom of each letter. Logos to be fabricated as pan channels (same specifications as letters) or color as approved by the Association's Architectural Committee.
- B. All signs shall befabricated and installed with UL approved components in compliance with all applicable building and electrical codes.
- C. Sign manufacture shall supply a UL label, if required by local authorities, in an inconspicuous location. In no case shall any manufacture's label be visible from the street from normal viewing angles.
- D. Sign permit stickers shall be affixed to the bottom edge of signs, and only that portion of the permit sticker that is legally required to be visible shall be exposed.
- E. Sign finishes are to be appropriate and complementary to the building.
- F. All letters shall be fabricated using full weld construction.
- G. All signs shall be fabricated and installed with no visible screws, seams, rivets, or fastening devices. Finished surfaces shall be free from "oil canning" or warping.
- H. Separate all ferrous and non-ferrous metals. Stainless steel fasteners shall be used to secure ferrous to non-ferrous metals.

- I. Threaded rods or anchor bolts shall be used to mount sign letters that are spaced off from the wall or background. Mounts consist of all thread post and spacer sleeves for consistency. Spacers painted to match building color. All bolts and mounting devices shall consist of porcelain finished iron, stainless steel, aluminum or carbon bearing steel with painted finish. No black iron will be permitted. Angle clips attached to letter sides will not be permitted.
- J. Any variation in paint colors and finishes from those specified by this Planned Sign Program must be reviewed and approved by the Association's Architectural Committee prior to submitting for a sign permit to the City of Lake Forest. Color coatings shall match exactly the specified colors on the approved plans.
- K. Surfaces with color hues prone to fading (e.g., pastels, fluorescent, intense reds, yellows and purples) shall be coated with ultraviolet inhibiting clear coat in a matte, gloss or semigloss finish.
- L. All sign finishes shall be free of dust, orange peel, drips, and runs. Finishes should have uniform coverage and be of the highest quality (e.g., Matthews Paint Company (800) 323-6593).
- M. Letter returns shall bepainted "Project Bronze."
- N. Neon tubing shall be 12-13mm, EGL or equal. Neon transformers shall be 30 MA. All lighting must match the exact specifications of the approved shop drawings.
- O. LED illuminationshall be GELcore® orequal.

Rancho Business Center Bake Parkway & Rancho F Lake Forest, California

PROJECT

S1gn / age

APPROVED BY:

Approved with changes:
Telephone (349) 675-2896

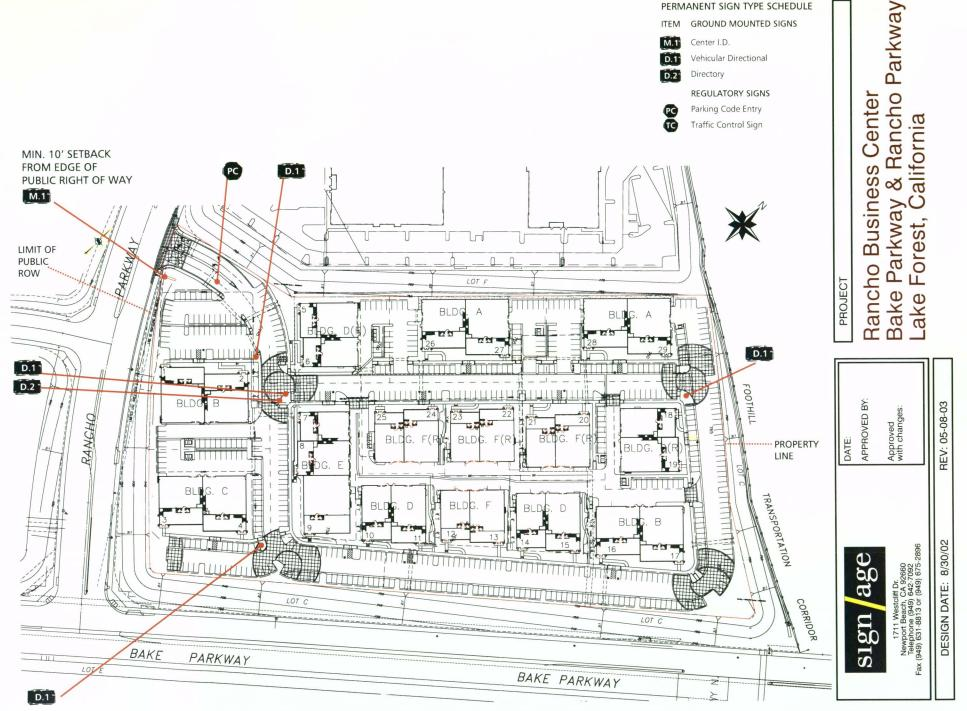
DESIGN DATE: 8/30/02

REV: 05-08-03

RANCHO BUSINESS C E N T E R at AJWEST RANCH

P E R M A N E N T S I G N S 05-08-03

Bake Parkway & Rancho Parkway Lake Forest, California



PERMANENT SIGN TYPE SCHEDULE

M.11 CENTER I.D. ON EXISTING WALL

MATERIALS: 1 1/2" deep radius aluminum panel

3/4" cut out acrylic letters flush mount to panel.

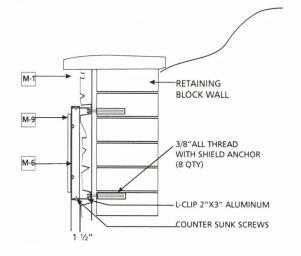
QUANTITY: (1) One. See Site Plan.

SIGN AREA: Total sign area 18 SF.

LIGHTING: Flood lights

TYPE FACE: Raleigh Medium BT.








PAINT FINISH MATTHEWS ACRYLIC POLYURETHANE
"OLD COPPER" BRONZE #27168

ICI #593 BARN SWALLOW (SATIN FINISH) ICI #836 QUIET LIGHT (SATIN FINISH) P-3

VINYL V-1 REFLECTIVE WHITE GERBER 3M#230-000

V-4 BLACK GERBER 3M#220-12

REFLECTIVE BLUE GERBER 3M#280-76 V-3 REFLECTIVE RED GERBER 3M#280-72



FRONT ELEVATION

SCALE: 1/2=1'-0"

SIGN AREA = 18SF

DATE:

PROJECT

ugis

03-4797

Rancho Business Center Bake Parkway & Rancho Lake Forest, California

Parkway

. .

PAGE 1

M.1 DOUBLE FACED CENTER I. D.

MATERIALS: Ledger stone and aluminum finishes.

1/2" flat cut out acrylic or metal letters.

QUANTITY: (1) One. See Site Plan

SIGN AREA: 4'-6" maximum height. Sign face area 25 SF maximum.

Total sign surface area 45 SF.

Flood lights or interior illuminated LIGHTING:

Raleigh Medium BT. Castle and Custom Logo Font. TYPE FACE:

MATTHEWS ACRYLIC POLYURETHANE

"OLD COPPER" BRONZE #27168







MATTHEWS ACRYLIC **POLYURETHANE** "BUFF" #38B-2T (SATIN FIN.)

- 12" ALUMINUM CABINET WITH SMOOTH FINISH
- 1/2" THICK ALUMINUM GRAPHICS
- LEDGER STONE BASE
- SMOOTH CONCRETE MOW STRIP
- ALUMINUM CAP
- 6 ALUMINUM CUT OUT ADDRESS NOTE: FINAL ADDRESS RANGE TO BE **DETERMINED**



FRONT ELEVATION SCALE: 3/8=1'-0" SIGN FACE AREA = 25 SF TOTAL SIGN SURFACE AREA = 45 SF

SIDE ELEVATION

Parkway Rancho Center alifornia Busines Parkway 8 Forest, Ca Forest, Rancho Bake

PROJECT

REV: 05-08-03 DESIGN DATE: sıgn

D.1 VEHICULAR DIRECTIONAL

MATERIALS: Aluminum sign with smooth finishes. Reflective

white vinyl copy. Sign to have aluminum accents. Sign to be mounted on concrete mow strip.

QUANTITY: Four (4). See site plan for locations

SIGN AREA: 4'-2" maximum height. Sign area

12.5 SF maximum

TYPE FACE: Castle

LIGHTING: Non-illuminated



POLYURETHANE

"OLD COPPER" BRONZE #27168





LEDGE STONE

POLYURETHANE "BUFF" #38B-2T (SATIN FIN.)

MATTHEWS ACRYLIC

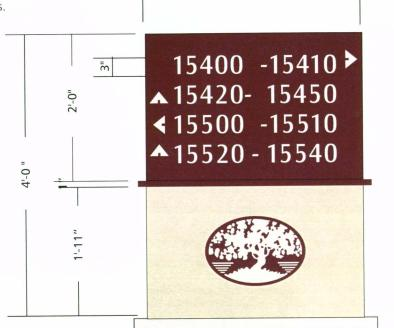


PLAN VIEW









3'-0"

SCALE: 3/4'' = 1'-0''



Rancho Bake ake Approved with changes: DATE

Rancho Parkway

Parkway & Hancr Forest, California

Center

Business

REV: 05-08-03

DESIGN DATE: 8/30/02

Scale: 3/8" = 1'-0"

D.2 TO DIRECTORY

MATERIALS: Aluminum sign with smooth finishes.

Vinyl copy. Sign to have aluminum accents.

Site map to be scotch print.

Sign to be mounted on ledger stone base with

smooth concrete mow strip.

QUANTITY: (1) One. See site plan for location

SIGN AREA: 5'-2" maximum height

Sign area 15.5 SF maximum

LIGHTING: Non-illuminated







MATTHEWS ACRYLIC POLYURETHANE "OLD COPPER" BRONZE #27168

LEDGE STONE

MATTHEWS ACRYLIC POLYURETHANE "BUFF" #38B-2T (SATIN FIN.)



PROJECT

| Rancho Business Center | Bake Parkway & Rancho Parkway | Lake Forest, California

S1gn / age

1711 Westcliff Dr.
Newport Basch, CA 92860
Talephone (949) 63-7892
Fax (949) 631-8813 or (949) 675-2896

DESIGN DATE: 8/30/02
REV: 05-08-03

SCALE: 1/2"=1'-0"



BUILDING ADDRESS

MATERIALS: 1/4" aluminum spaced off entry canopy 1/2"

QUANTITY: One per unit/ building

TYPE FACE: Castle

COLOR: Matthews Acrylic Polyurethane

#27168 "Old Copper" Bronze. Phone number 1-800-323-6593

LIGHTING: Non-illuminated

123 deep 1/2" spacers

BA1

BUILDING ADDRESS

MATERIALS: 1/2" deep gator foam wall application

OUANTITY: One per unit or building

TYPE FACE: Castle

COLOR: Matthews Acrylic Polyurethane

#27168 "Old Copper" Bronze. Phone number 1-800-323-6593

LIGHTING: Non-illuminated

123

sample - verify numbers and quantity mount to wall with silicon adhesive.

Final locations to be co-ordinated and approved with Fire Department.

PROJECT

Rancho Business Center Bake Parkway & Rancho Lake Forest, California

Parkway

S1gn/age

1711 Westolff D.

Newport Beach, CA 92680
Telephone (494) 642-7092
Fax (949) 631-8813 or (949) 675-2896

DESIGN DATE: 8/30/02

REV: 05-08-03



PARKING CODE ENTRY

MATERIALS: Aluminum Panel with vinyl

graphics. Mounted to 2"x 10" Alum. Post.

QUANTITY: (1) One.

SIGN AREA: 5'-9" maximum height.

TYPE FACE: Helvetica Medium Condensed.

LIGHTING: Non-illuminated




MATTHEWS ACRYLIC POLYURETHANE "OLD COPPER" BRONZE #27168



MATTHEWS ACRYLIC POLYURETHANE "BUFF" #38B-2T (SATIN FIN.)



scale: 3/8" = 1'-0"



Rancho Business Center Bake Parkway & Rancho Parkway Lake Forest, California

S1gn / age

APPROVED BY:

1711 Westcliff Dr.
Newport Beach A 92860
Telephone (949) 642-7092
Fax (949) 631-8813 or (949) 675-2896

DESIGN DATE: 8/30/02
REV: 05-08-03

FIRE LANE SIGNS

Aluminum Panel with vinyl MATERIALS:

graphics. Mounted to 2"x 10" Alum. Post

Spacing as approved by O.C. Fire Authority QUANTITY:

for the Rancho Business Center. 09.03.02

Emergency Access Plan and Undergrounding Plan

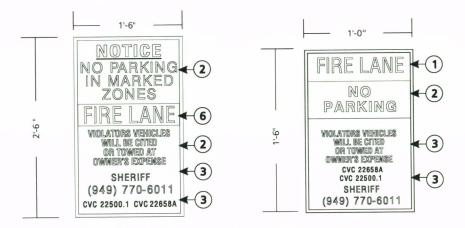
Helvetica Medium Condensed TYPE FACE:

Non-illuminated LIGHTING:

LEGEND:

(A) INSTALL 18" X 30" FIRE LANE ENTRANCE SIGN PER DETAIL BELOW

(B) INSTALL 12" X 18" FIRE LANE SIGN PER DETAIL BELOW.



A= 7' IN SIDEWALK OR PEDESTRIAN AREAS, 5' IN ALL OTHER AREAS.

B= 18' WITH STANDARDS CURB, 14" WITH ROLLED CURB, TO CENTER OF POST

C= 24" MINIMUM EMBEDMENT

NOTE: SIGNS MAY BE MOUNTED ON EXISTING POSTS OF BUILDINGS, IF POST OR BUILDING IS NO MORE THAN 24" FROM CURB OR EDGE OF ROAD SURFACE.

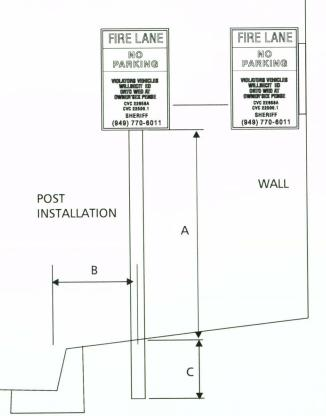
FIRE LANE ENFORCEMENT

- 1. TENANTS TO CALL TOWING CO. CONTRACTED BY CITY OR BUSINESS PARK ASSOCIATION.
- 2. TENANTS TO INFORMED IF VIOLATION OCCURS. CONTACT ASSOCIATION FOR APPROVED TOWING CO. AND PROCEDURE.

ENFORCEMENT NOTES

- A. VEHICLES CODES WILL BE STRICTLY ENFORCED BY THE CITY OF LAKE FOREST.
- B. VEHICLES MAY NOT BE PARKED IN NO PARKING "SIGNED" ZONES.

- THE WORDS "FIRE LANE" SHALL BE WHITE REFLECTIVE ON RED BACKGROUND AND NO SMALLER THAN 2 INCHES IN HEIGHT.
- 2 LETTERING SHALL BE IN RED ON WHITE REFLECTIVE BACKGROUND, NO SMALLER THAN 2 INCHES IN HEIGHT.
- (3) LETTERING SHALL BE IN RED ON WHITE REFLECTIVE BACKGROUND, NO SMALLER THAN 1 INCH IN HEIGHT.
- THE SIGN SHALL BE NO SMALLER THAN SHOWN LEFT.
- (5) THE SIGN SHALL BE SECURELY MOUNTED FACING THE DIRECTION OF TRAVEL AND CLEARLY VISIBLE TO ONCOMING TRAFFIC ENTERING THE DESIGNATED AREA. SIGNS SHALL BE OF DURABLE MATERIAL AND INSTALLED PER DETAIL BELOW.
- 6 THE WORDS "FIRE LANE" SHALL BE WHITE REFLECTIVE ON RED BACKGROUND AND NO SMALLER THAN 4 INCHES IN HEIGHT.



enter Rancho Ö S 0 Busine ho 1 **PROJECT** ancl m

arkway

0 Φ

ak ak

Parkway

alifornia

st,

Ö

ore

m APPROVED BY Approved with changes: 05-08-(REV: 8/30/02 1711 Westcliff Dr. Newport Beach, CA 92660 Telephone (949) 642-7092 x (949) 631-8813 or (949) 675-28 DESIGN DATE:

PAGE 10

TRAFFIC CONTROL SIGN

MATERIALS: .25 Aluminum Panel with reflective vinyl

graphics. Mounted to 3"x 3" Alum. Post

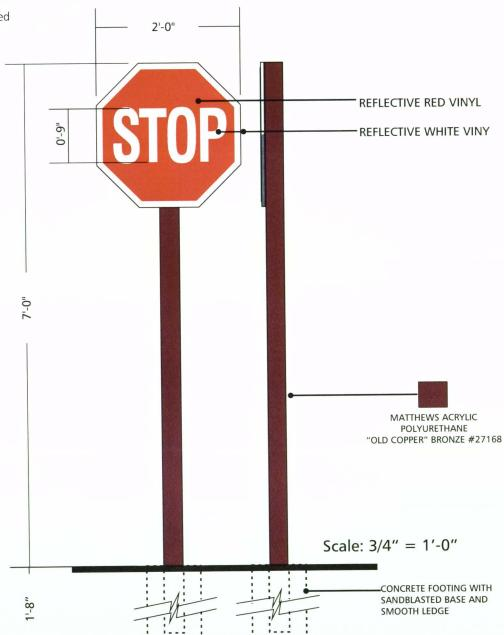
QUANTITY: TBD

TYPE FACE: Helvetica Medium Condensed

LIGHTING: Non-illuminated

LOCATION: In accordance with City

of Lake Forest municipal code requirements.



PROJECT

Rancho Business Center Bake Parkway & Rancho Parkway Lake Forest, California

S1gn/a2ge

APPROVED BY:

17.11 Westcliff Dr.

Newport Beach, CA 92660
Telephone (949) 642-7092
Telephone (949) 675-2896

x (949) 631-8813 or (949) 675-2896

DESIGN DATE: 8/30/02

REV: 05-08-03

PAGE 11



PWS, OWNER I. D. PRIMARY WALL SIGNS

SIGN COPY: Signs will be limited to business name/and or approved logo only. Subtitles and other copy

are not permitted.

MAX SIZE: Twenty-four inches (24") maximum letter height. Sign edge not to be within 8" of architectural

feature boundary.

SIGN TYPE: All signs to be pan channel letters. Letters to be constructed of .060 aluminum. Letter returns

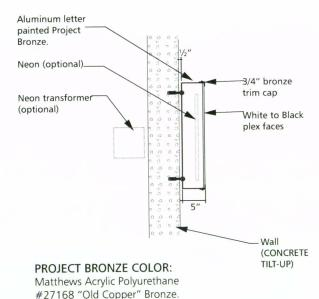
to be 5" deep painted "Project Bronze". Faces to be Black-to-White plex. (See sign section on this page).

SIGN AREA: As shown on building elevations.

COLOR: Signs to be compatible color and hue as approved by the Association's Architectural Committee as specified

in the Planned Sign Program or variations as approved by the Association's Architectural Committee.

LIGHTING: Neon or L.E.D. illumination.



Phone number 1-800-323-6593.

PROJECT

Rancho Parkway Center Parkway & Rancr Forest, California Business Forest, (Rancho Bake ake APPROVED BY: Approved with changes:

S1gn/age

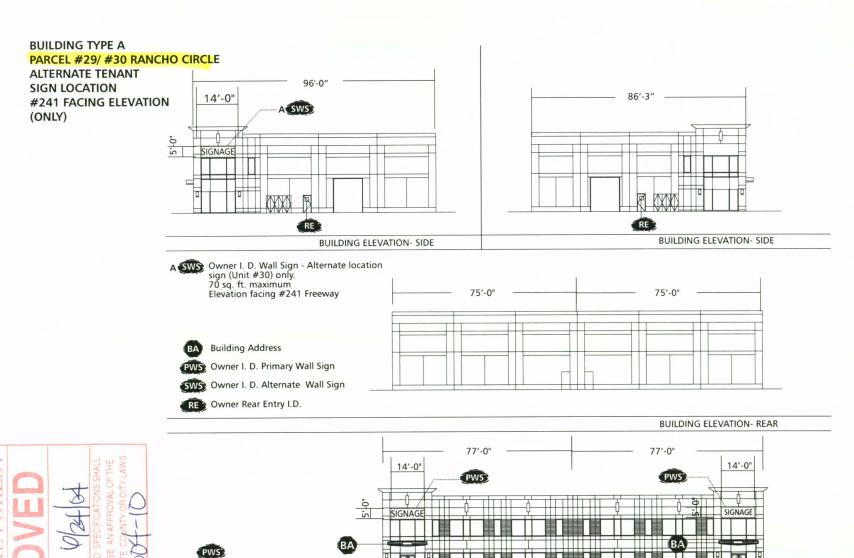
1711 Westcliff Dr.
Newport Beach, CA-28266
Telephone (949) 631-8813 or (949) 675-2896

DESIGN DATE: 8/30/02

05-08-03

REV:

EXHIBIT B



20'-0"

130'-0"

BUILDING ELEVATION- FRONT

OWNER ID PRIMARY WALL SIGN (70 SQ. FT. MAXIMUM) Rancho Business Center Bake Parkway & Rancho Parkway Lake Forest, California

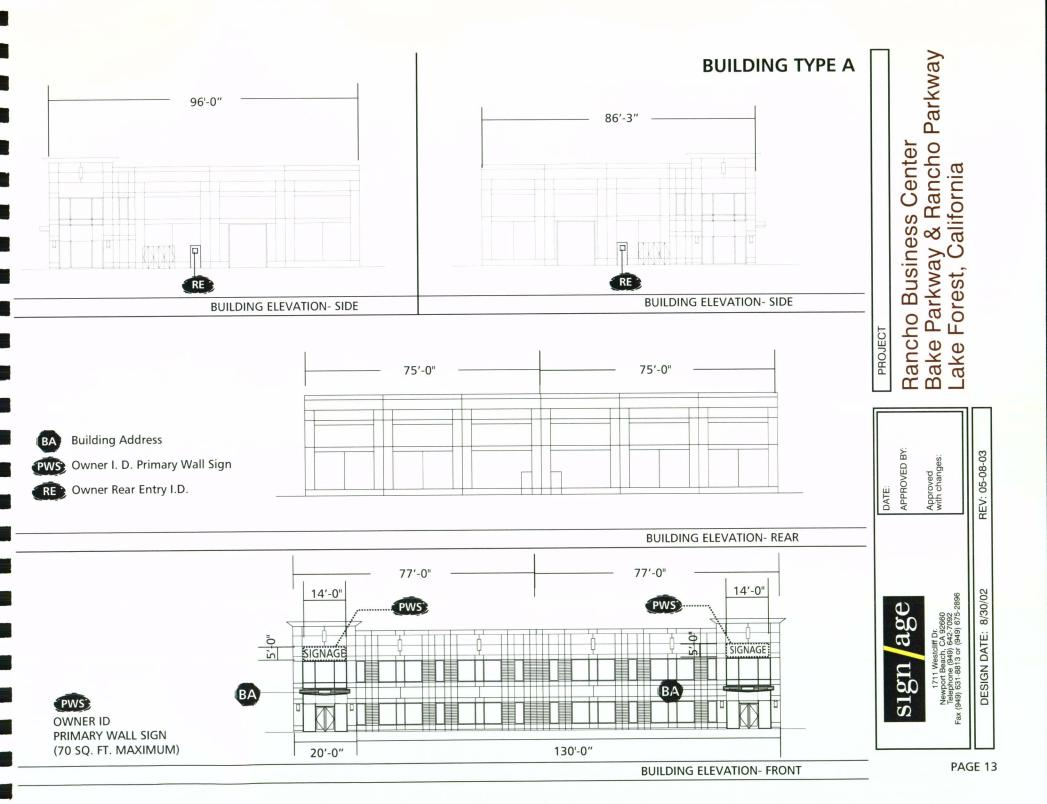
SIGN Age

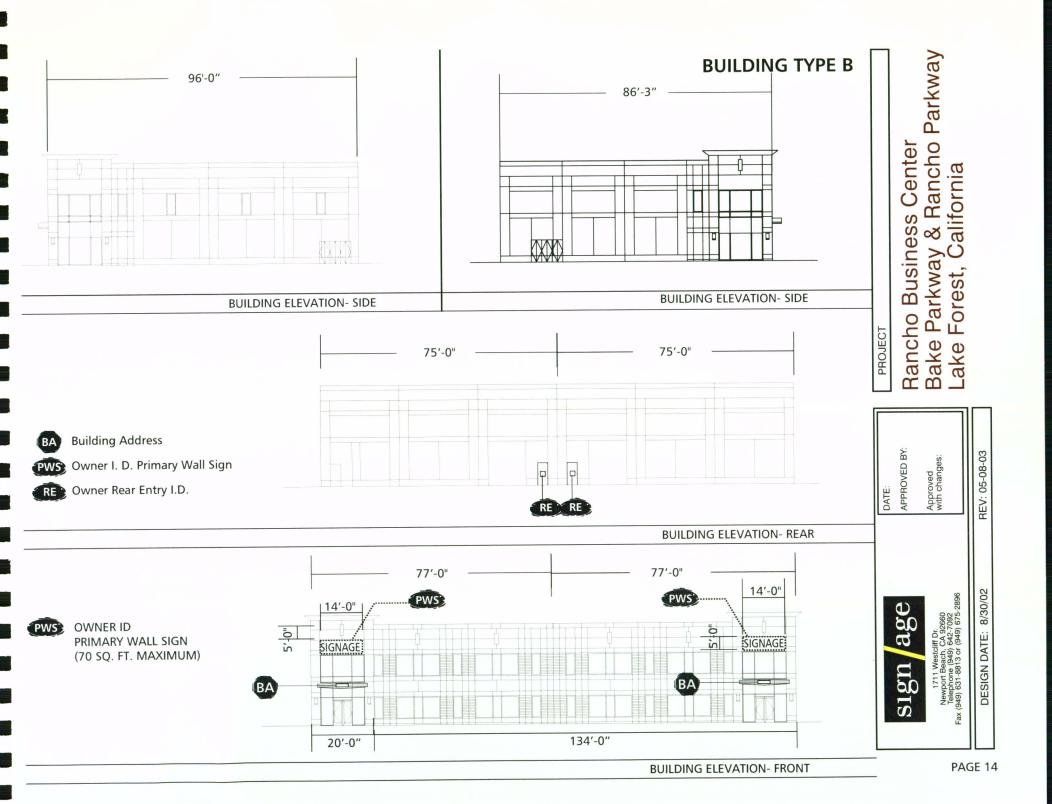
Approved

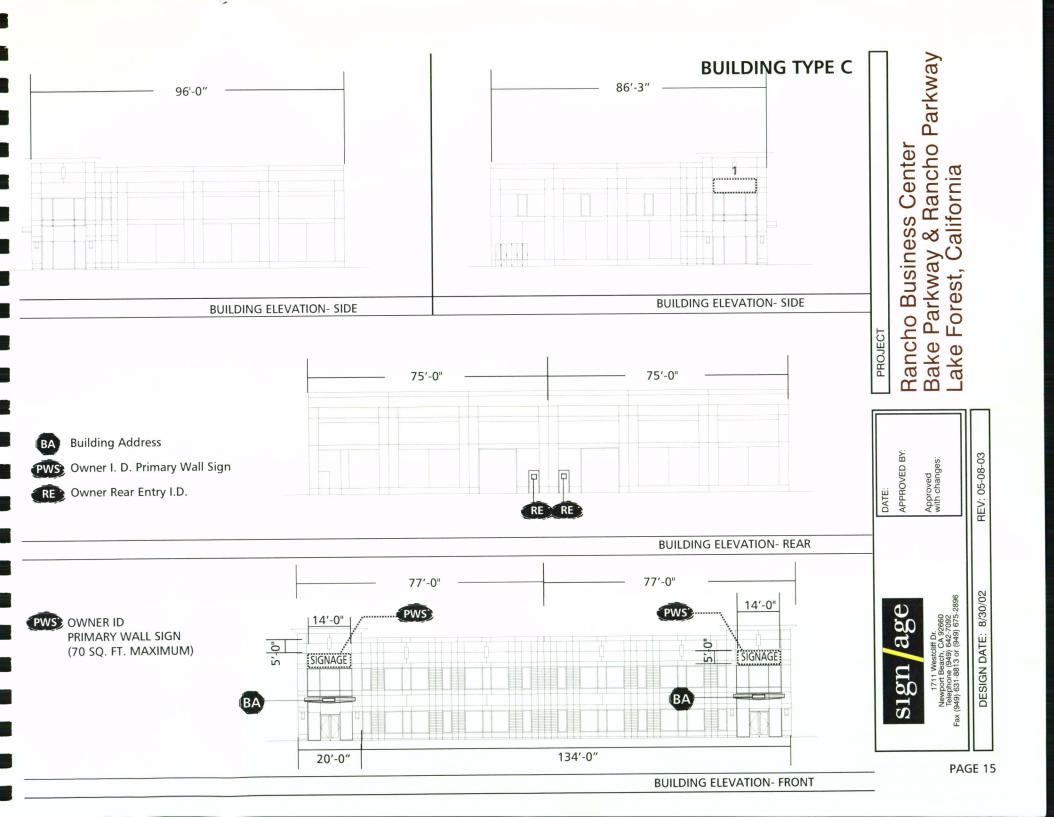
Approv

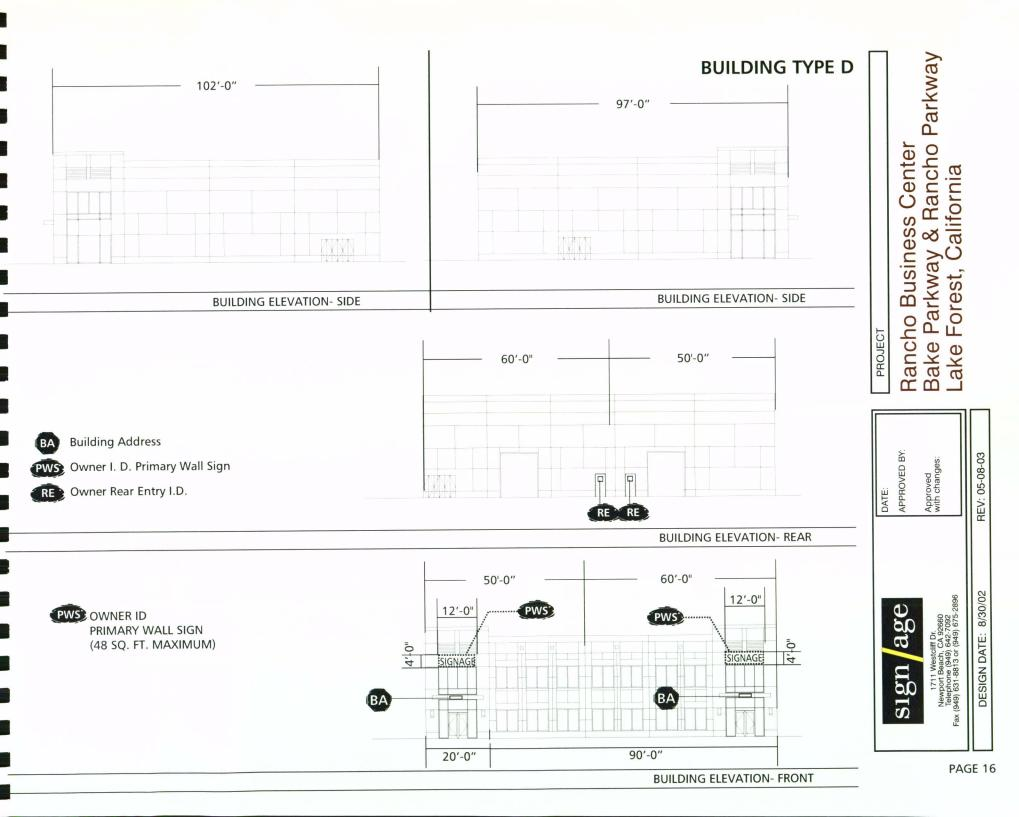
03-4797

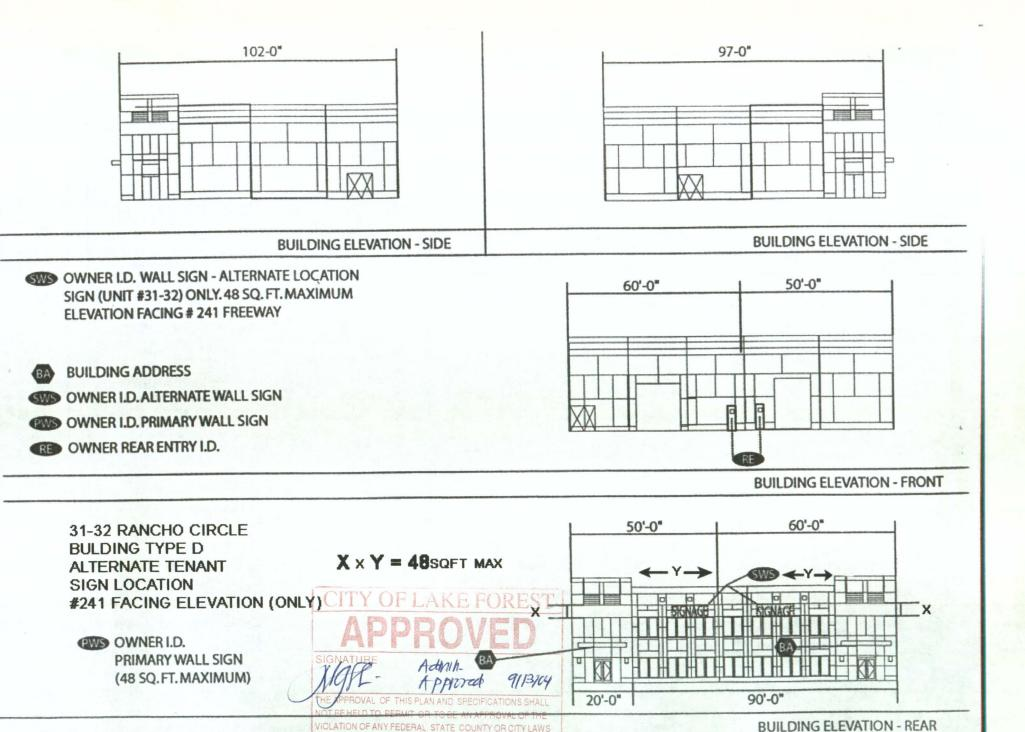
PAGE 16











BUILDING TYPE E

OWNER ID PRIMARY WALL SIGN (UNITS 7, 8 & 9) (48 SQ. FT. MAXIMUM)

Building Address

Owner I. D. Primary Wall Sign

Owner Rear Entry I.D.

BUILDING ELEVATION- SIDE

100'-0"

85'-0"

PWS

12'-0"

SIGNAGE

4'-0"

140'-0"

RE RE

BUILDING ELEVATION- REAR

100'-0" 140'-0" 12'-0" 12'-0" PWS SIGNAGE SIGNAGE BA BA 80'-0" 20'-0" 70'-0" 20'-0" 20'-0"

RE

BUILDING ELEVATION- FRONT

PROJECT

Parkway & Rancho Parkway Forest, California Rancho Business Center Forest, (Bake Lake

APPROVED BY REV: 05-08-03 Approved with changes: DATE DESIGN DATE: 8/30/02 1711 Westcliff Dr. Newport Beach, CA 92660 Telephone (949) 642-7092 (949) 631-8813 or (949) 675-2896 sıgn

PAGE 17

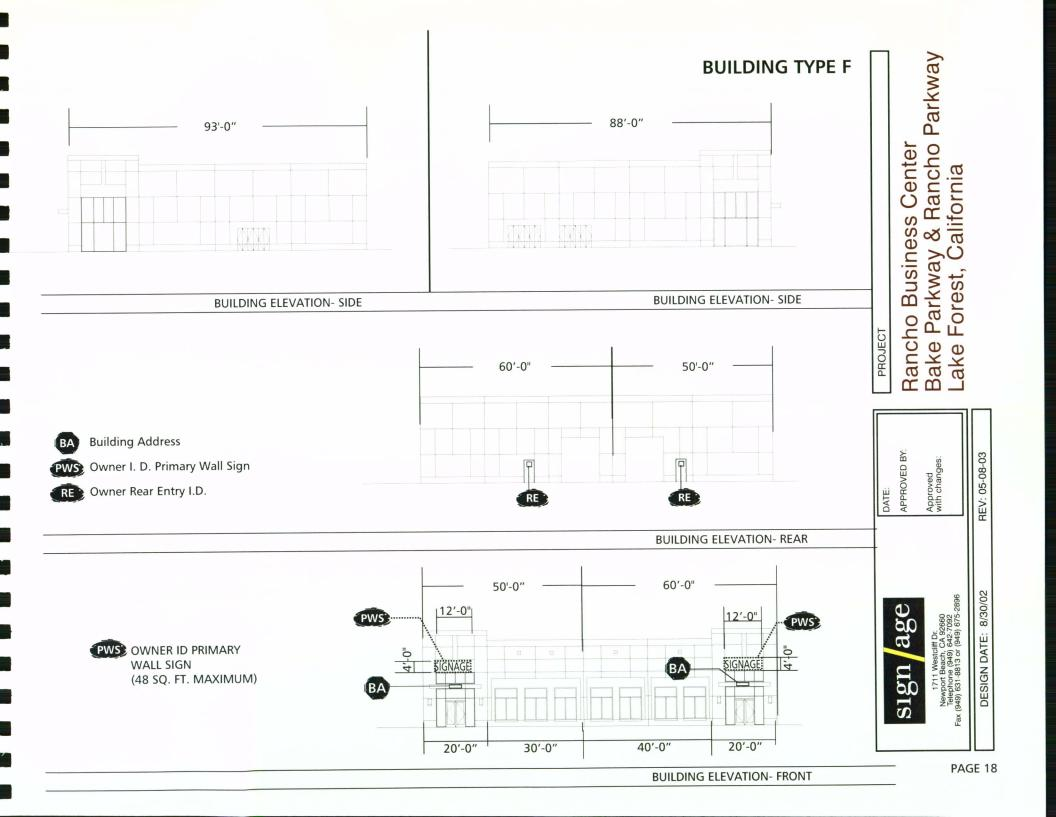
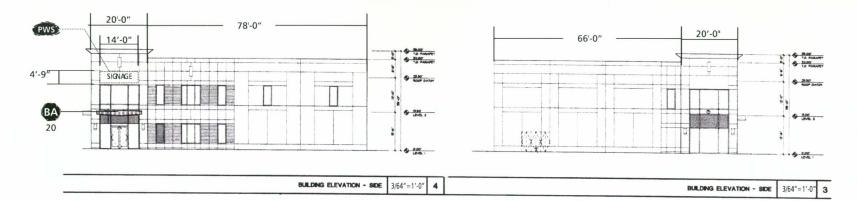
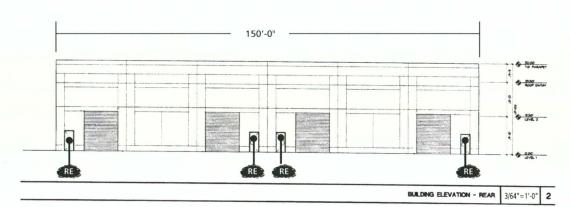


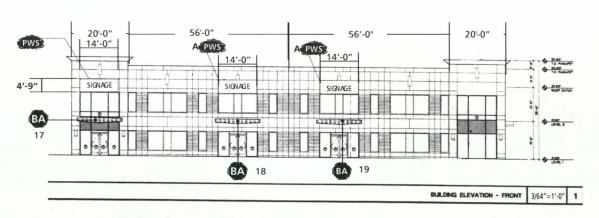
EXHIBIT A



BUILDING TYPE G TENANT SIGN LOCATION

- BA Building Addresses: 18 & 19 Rancho Circle Ref: to site plan for locations
- A PWS Owner I. D. Primary Wall Sign
- Owner Rear Entry I.D.





Rancho Business Center Bake Parkway & Rancho Parkway Lake Forest, California

APPROVED BY:
Approved
with changes:

REV: 5/21/04

ABC AL

S1gm/a8ge

03-4797 PAG E 19

Adjay

CITY OF LAKE FOREST
SIGNATURE

PLANMED PROPED PROPE

MATERIALS: Vinyl letters on door in contrasting color: white vinyl or

Calon #08 Brown to match "Project Bronze".

COPY: 4" high street address letters or numerals and

2 1/2" high owner name

SIGN AREA: Maximum of 3 square fee.

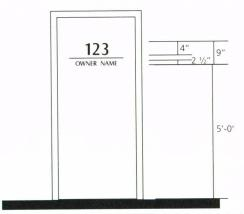
TYPE FACE: Castle

LOCATION: Centered on rear door as shown

NOTE: No other signage is allowed on delivery side

of building





DELIVERY ENTRANCE ELEVATION - SCALE: 3/8" = 1'-0"

PROJECT

| Rancho Business Center | Bake Parkway & Rancho Parkway | Lake Forest, California

S1gn/age

1711 Westcliff Dr.

Newport Beach, CA 92586
Telephorn Beach, CA 92586
Telephorn (949) 637-782
Fax (949) 631-8813 or (949) 675-2896

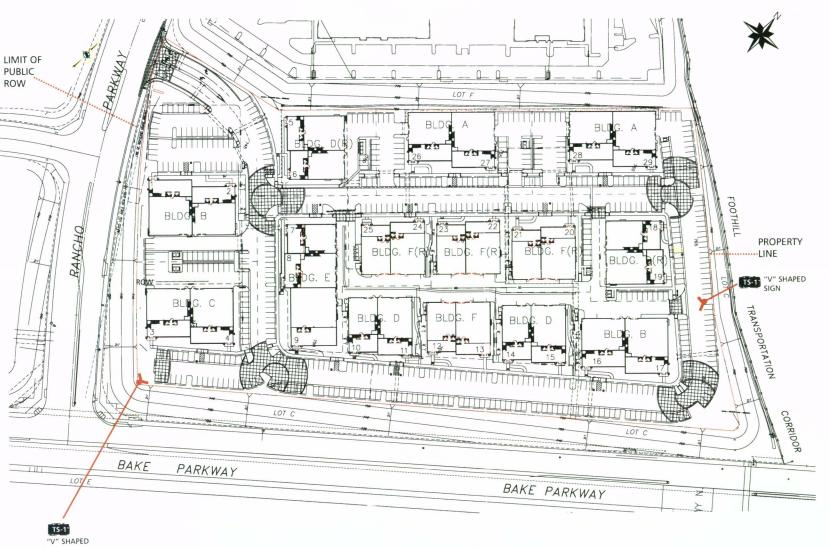
DESIGN DATE: 8/30/02
REV: 05-08-03

RANCHO BUSINESS C E N T E R at AJ-WEST RANCH

T E M P O R A R Y S I G N S 05-08-03

Bake Parkway & Rancho Parkway Lake Forest, California

Parkway & Rancho Parkway Forest, California TEMPORARY SIGN TYPE SCHEDULE TS-1" TEMPORARY SIGN 1 Center Business Forest, (Rancho FOOTHILL PROJECT Bake Lake **PROPERTY** LINE TS-1 "V" SHAPED SIGN TRANSPORTATION REV: 05-08-03 Approved with changes: DATE CORRIDOR DESIGN DATE: 8/30/02 1711 Westcliff Dr. Newport Beach, CA 92660 Telephone (949) 642-7092 Fax (949) 631-8813 or (949) 675-2896 age



SIGN

sıgn


QTY: Two (2) "v" shaped signs

SIGN AREA: 12' maximum height.

Sign face area 32 S.F. Total sign surface area 64 S.F.

(excluding base).

LIGHTING: Non-illuminated



BKGRD PAINTED "OAK BUFF" FRAZEE 7752 W/ BLACK VINYL

BKGRD PAINTED "WATFARER GREY" FRAZEE 8535 W/ WHITE VINYL COPY

BKGRD PAINTED "TATTERSALL" FRAZEE 8215 w/ BLACK VINYL COPY & 1" REVEALS NOTE: LOGOS IN COLOR NEED VECTOR ARTWORK

BKGRD PAINTED "WAYFARER GREY" FRAZEE 8535

PRODUCE 4'X8' BOXED IN MDO SIGN. SIGN SHALL BE INSTALLED 2'-4' ABOVE GRADE SIGN TO BE SKIRTED

PROJECT

Rancho Parkway Center alifornia Busines Parkway (Forest, Ca Forest, Rancho 0 0 Bak ake

REV: 05-08-03 Approved with changes: DATE DESIGN DATE: 8/30/02

RANCHO BUSINESS C E N T E R at AJ:WEST RANCH

A P P E N D I X 05-08-03

Bake Parkway & Rancho Parkway Lake Forest, California

TABLE 1

RANCHO BUSINESS CENTER Planned Sign Program Summary

PERMANENT SIGNS

Item	Name	7,700	%. %.0% %.0% %.0%	Dimensions	Monument Sign Face (Sq. A)	70(a) Sign Area (Sq. R.)	Polatino. of	Notes.
M-1	Center Identification	Monument	Double-face	4'-6" x 10'-0"	25	45	1	Sign located 10'-0" minimum from public R-O-W
D-1	Vehicular Directional	Monument	Double-face	4'-0" x 3'-0"	6	12.5	4	
D-1	Directory	Monument	Double-face	5'-0" x 3'-0"	10.5	15.5	1	
BA	Building Address	Wall	Single-face Numerals	8-in. high			(1) per unit	Sign area may vary depending on number of address numerals
PC	Parking Code Entry	Pole	Single-face	3'-8" x 2'-0"	(=)=		1	Sign size and copy per OCFA standards
FL	Fire Lane Signs	Pole	Single-face	2'-6" x 1'-6"		**	TBD	Sign size, copy and location per OCFA standards
FL	Fire Lane Signs	Wall	Single-face	1'-6" x 1'-0"			TBD	Sign size, copy and location per OCFA standards
TC	Traffic Control Signs	Pole	Single-face		H E.		TBD	Sign size, copy and location per City of Lake Forest Dept. of Public Works standards
PWS	Owner ID Primary Wall Signs (Units 1-4, 16, 17 & 26-29)	Wall	Single-face	5'-0" x 14'-0" max		70	(1) sign per unit	Signs limited to business name and/or logo only with a maximum letter height of 24". Sign edge not to be within 8" of architectural feature boundary.
PWS	Owner ID Primary Wall Signs (Units 5-15 & 18-25)	Wall	Single-face	4'-0" x 12'-0" max		48	(1) sign per unit	Signs limited to business name and/or logo only with a maximum letter height of 24". Sign edge not to be within 8" of architectural feature boundary.
RE	Owner Rear Entrty ID	Wall	Single-face	9" x 2'-0"		3	(1) per unit	4' numerals and 2-1/2" letters entered on rear entry door 5'-0" above exterior grade

TEMPORARY SIGNS

Item	Name	J. 100°	\$6.05.05.05.05.05.05.05.05.05.05.05.05.05.	Dimensions	Sign Face (Sign Face	1012/ 15/07/ 15/07/47/03 15/07/47/03	Total No. of	Notes
TS-1	Temporary Real Estate Sign	Ground Sign	V-Shaped	8'-0" x 4'-0"	32	64	2	Boxed MDO consturction to be located behind property line. Sign Area excludes base.

RANCHO BUSINESS CENTER
Planned Sign Program Owner / Tenant Sign Summary

TABLE 2

26625 26631 26645 26601 26605 26661	26 27 28 29 1 2 16			10 Sign My Address
26625 26631 26645 26651 26601 26605 26661	27 28 29 1 2 16			
26605 26661	2 16			
26659	17			
26699 26695	3 4			
26609 26611 26681 26679 26669 26665 26649	5 6 10 11 14 15 18			
26655 26615 26689 26685	7 8 9			
	12 13 20			
	26685 26675 26671 26641	26685 9 26675 12 26671 13 26641 20 26639 21	26685 9 26675 12 26671 13 26641 20 26639 21 26635 22	26685 9 26675 12 26671 13 26641 20 26639 21

